TONONE

technical specifications

BOLT wall sidefit mini

Design by Anton de Groof, 2013



Starting point for the products of Tonone is the passion for traditional mechanics. The first product line that resulted from this fascination is the lamp series 'Bolt'. Key element in this industrial series is the joint construction that can be adjusted with a wingnut-shaped tool. Besides being a functional tool, this wingnut is integrated in the design of the lamp itself as a distinctive visual element. The Bolt collection is available in 29 different models and in 11 colors.

Type Wall lamp
Environment Indoor

Material Steel & aluminum

Wingnut Wingnut Solid Brass included
Cord length Bolt with cord | 2850 mm

Bolt install | 10 mm

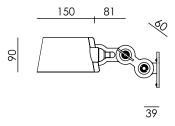
Weight 0,9 kg

Voltage 220-240 V
Max Watt 60 Watt
Socket E27
IP 20

Lightsource not included

Packaging

Weight 1,7 kg
Length 67 cm
Width 20 cm
Height 20 cm





TONONE

technical specifications







	with cord	install
smokey black	1228	1244
flux green	1230	1246
pure white	1232	1248
midnight grey	1264	1267
ash grey	1235	1251
striking orange	1233	1249
lightning white	1231	1247
thunder blue	1234	1250
daybreak rose	1472	1475
sunny yellow	1430	1433
ice blue	1619	1620

TONONE

technical specifications













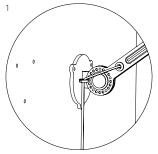






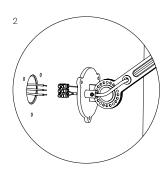


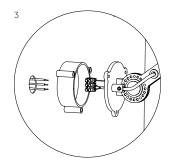




With cord

1. With powercord including switch and a plug.





Install

- 2. With terminal block to install directly on a junction box.
- 3. With optional wall ring.

Optional wall ring Article number

smokey black	1385
flux green	1386
pure white	1387
midnight grey	1388
ash grey	1389
striking orange	1390
lightning white	1391
thunder blue	1392
daybreak rose	1393
sunny yellow	1394
ice blue	1650

vos-22 tonone.com